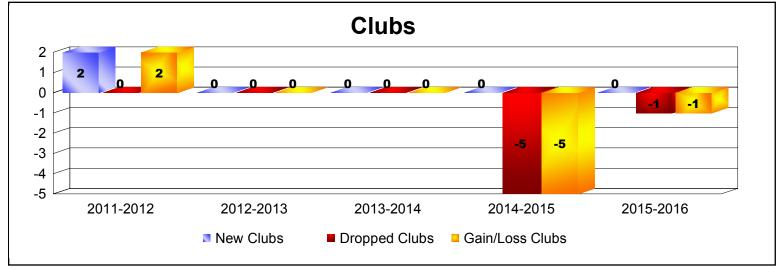
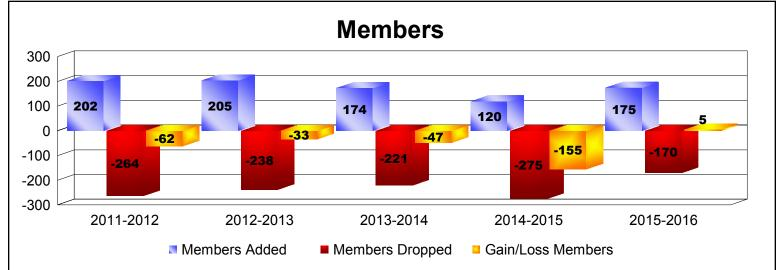
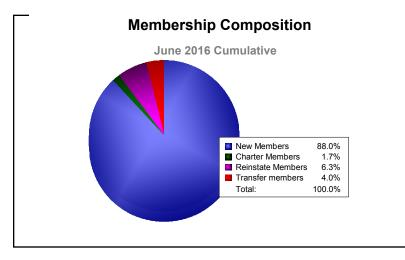
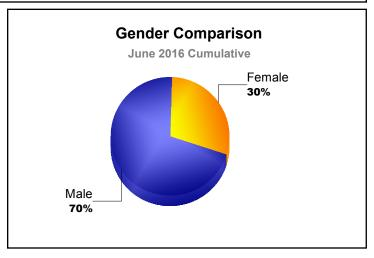
District 18 N As of June 2016 Cumulative

Year	New Clubs	Dropped Clubs	Gain/ Loss Clubs	New Members	Charter Members	Reinstate Members	Transfer Members	Total Member Added	Total Members Dropped	Gain/ Loss Members
2011-2012	2	0	2	133	56	7	6	202	-264	-62
2012-2013	0	0	0	186	0	12	7	205	-238	-33
2013-2014	0	0	0	156	2	9	7	174	-221	-47
2014-2015	0	-5	-5	114	1	3	2	120	-275	-155
2015-2016	0	-1	-1	154	3	11	7	175	-170	5
Average	0	-1	-1	149	12	8	6	175	-234	-58









MBR0065 Page 1 of 1 9/15/2016 10:44:59AM